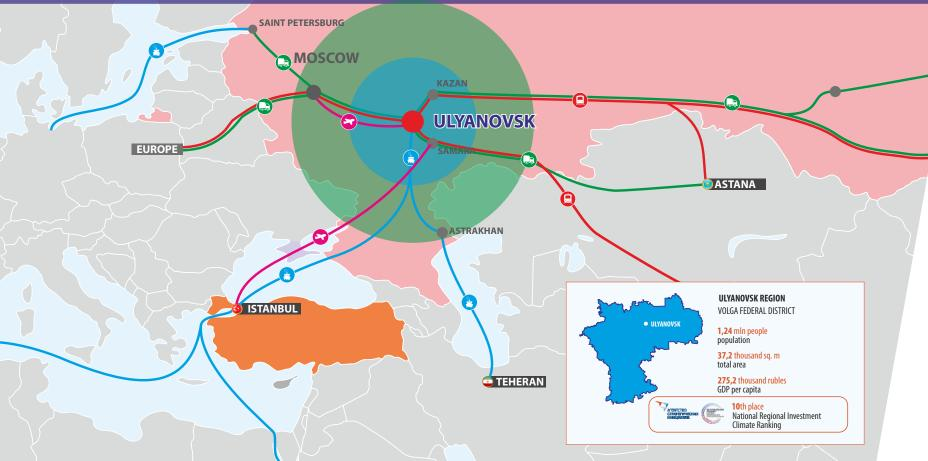
PROSPECTS OF TURKISH BUSINESS DEVELOPMENT IN ULYANOVSK REGION AUTOMOTIVE AND SHIPBUILDING INDUSTRY



ULYANOVSK REGION



UNIQUE LOCATION OF THE REGION AT THE CROSSING OF LOGISTIC ROUTES

Transport accessibility



AEROFLOT Moscow (SVO) - Ulyanovsk (1h 15m) 2 flights everyday

Moscow (VKO) – Ulyanovsk 6 flights everuday



- Railway unit connecting Europe and Asia
- Access to the federal highway M-5 «Ural»

Developed industrial base

R - 1000 km. 44 million inhabitants 38% of effective demand of the Russian Federation 193 thousand industrial enterprises

R- 500 km. 22 million inhabitants 26% of effective demand of the Russian Federation 47 thousand industrial enterprises

1,26 min people

population of the region







TURKISH COMPANIES IN THE ULYANOVSK REGION

EFES

EFES RUS is a brewing company, one of the four largest producers in Russia







MARTUR[®]

Martur is one of the world leading companies in the sphere of car seats production.

450 BLN RUB investment volume

new jobs created



mycem

The project for welding wire production plant, welding laboratory and R & D center construction is at the design stage.

450 BLN RUB

120

investment volume

new jobs created



ULYANOVSK REGION



COMFORTABLE BUSINESS ENVIRONMENT: RESOURCE COST




Image: Water supply (USD / CBM)		
ULYANOVSK REGION	\$0,25	
TATARSTAN	\$0,28	
LIPETSK REGION		\$0,43
KALUGA REGION		\$0,39
MOSCOW REGION		\$0,42



ULYANOVSK REGION	\$0,094
TATARSTAN	\$0,027
LIPETSK REGION	\$0,092
KALUGA REGION	\$0,089
MOSCOW REGION	\$0,11

RENT OF LANDPLOT IN THE TERRITORY OF SEZ (USD / HA)

ULYANOVSK REGION	\$70		
TATARSTAN			\$827
LIPETSK REGION		\$280	
KALUGA REGION		\$312	
MOSCOW REGION		\$515	5

RENT OF OFFICE IN THE TERRITORY OF SEZ (USD / SQ M - MONTH)

ULYANOVSK REGION	\$7,34	
TATARSTAN	\$9,36	
LIPETSK REGION	\$8,58	
KALUGA REGION		\$12,49
MOSCOW REGION	\$1	1,71

KEY INDICATORS OF THE REGION

60000 HIGH-EFFICIENT JOBS CREATED (2012-2017)

92 bln rub INVESTMENT VOLUME IN FIXED ASSETS IN 2017

12,5% (2015-2017)

EXPORT GROWTH (2013 - 2017) **6,7%** INCREASE IN INDUSTRIAL PRODUCTION VOLUME ACCORDING TO THE RESULTS OF 2017 **2** place in Volga Federal District

AGRICULTURE PRODUCTION GROWTH ACCORDING TO THE RESULTS OF 2017 3 place in Volga Federal District

4 position N RUSSIA FOR RESEARCH AND DEVELOPMENT EXPENDITURE INDUSTRY GROWTH (2012 - 2017)

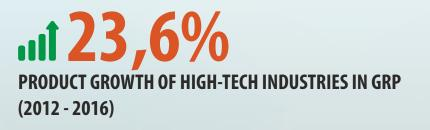
ULYANOVSK REG	YANOVSK REGION 12,69		
RUSSIA	3,9 %		
VFD		4,9 %	

LABOUR PRODUCTIVITY GROWTH (2012 - 2016)

7,5%

RUSSIA 4%

ULYANOVSK REGION



KEY INDICATORS OF THE REGION

DYNAMICS OF THE ULYANOVSK REGIONS DEVELOPMENT



HUMAN CAPITAL ASSETS

The Ulyanovsk region is among:

39 000

students

2 0 0 0

foreign students

TOP 5 in terms of Science and technology in GRP TOP 10 in the terms of innovations development in the region



In education institutions work **250** PhD **1 400** Doctors

26 200 RUB regional average salary level



ОБРАЗОВАТЕЛЬНЫЕ ПЛОЩАДКИ

International Competence Center WORLDSKILLS



Collective work space "Boiling Point"



Children technology Park "Quantorium"



UNIVERSITY CAMPUS

TECHNICAL COLLEGE



IMPLEMENTED PROJECTS





EXPORT POTENTIAL OF THE ULYANOVSK REGION



ULYANOVSK REGION EXPORT VOLUME IN 2017

95,5% SHARE OF NON-RAW PRODUCT, NON-ENERGY EXPORTS



COUNTRIES WORLDWIDE - EXPORT DESTINATIONS

128 **COMPANIES EXPORT ABROAD**

TOP-10 EXPORTERS



Scientific developments in the field of nuclear medicine



Export of aircraft components



Manufacture of wood products





Export of auto components



ULYANOVSKNEFTEGAZ

Production of petroleum

products

Manufacture of bridge and road fences



Manufacture of automobiles



Production of petroleum products



Export of grain



Production of auto components



ALTERNATIVE ENERGY

CONSTRUCTIONAL MATERIALS





MACHINE TOOL

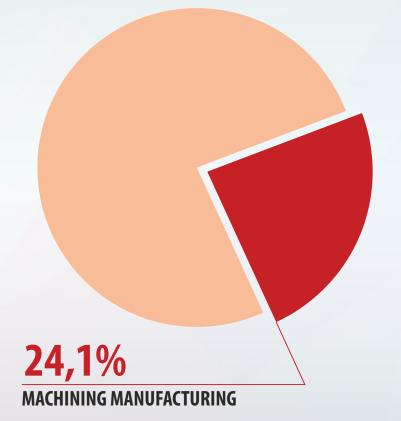
NUCLEAR-INNOVATIVE

AUTOMOTIVE

AVIATION

LARGE CENTER OF MACHINERY IN RUSSIA

MANUFACTURING ACTIVITY SHARE IN THE STRUCTURE OF GRP OF THE ULYANOVSK REGION



- Automobile manufacture
- Manufacture of auto components and auxiliary parts for automobiles and their engines
- Instrumentation manufacture
- Aircraft manufacture, including spacecraft
- Mechanical equipment manufacture

ULYANOVSK REGION











2 place IN TERMS OF MACHINERY MANUFACTURE IN THE TOTAL VOLUME OF PRODUCTION

AUTOMOTIVE CLUSTER



96		Sollers	имановский маловский маса	ISUZU
companies	Петак	CHAEFFLER GROUP	BRIDGESTONE	FEDERAL

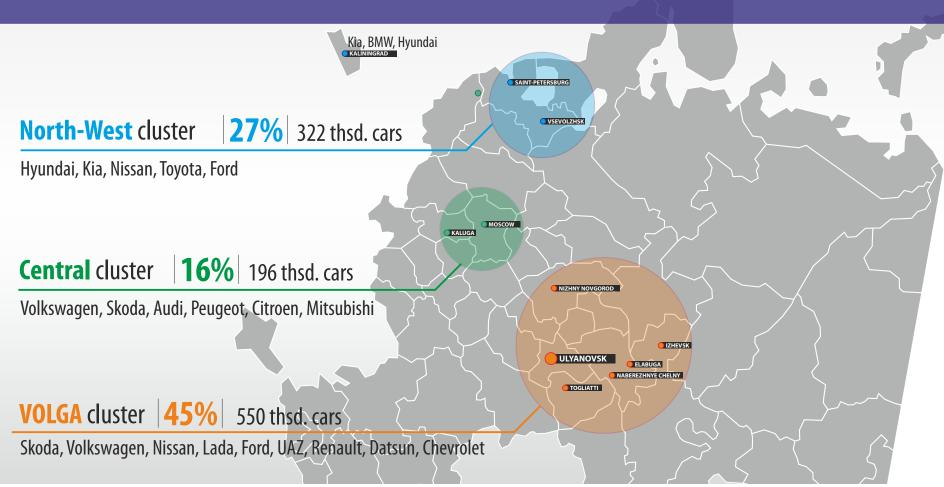


OFFERS FOR THE FUTURE PROJECTS:

- The localization of the autocomponents manufacturing
- The establishment of the autocomponents suppliers park
- The establishment of auto assembly production
- The establishment of the training centers and centers of competence
- Export of **autocomponents**

Ulyanovsk Region is in the center of Automotive Industry in Russia

AUTOMOTIVE CLUSTER





In Russia the production of passenger cars involves more than **20 assembly facilities.**

The largest clusters were formed in the **Volga region**, in **the North-West** and **Central part** of Russia.

ACCESS TO THE MARKETS

Distance and travel time

Ulyanovsk - Volga cluster 0 - 500 km | up to 7 hours

Ulyanovsk - Central cluster 800 - 1000 km | 12-15 hours

Ulyanovsk - North-West cluster

1600 km | 27 hours

1,2 mln cars produced in Russia

MACHINE TOOL BUILDING CLUSTER



DMG MORI

Plant Capacity – **1200 tools per year**. Field of application: aviation, space and automotive production industries



OFFERS FOR THE FUTURE PROJECTS

- The machine tool equipment production localization
- The development and manufacturing of equipment for the automotive production and aviation
- The machine tools components manufacturing
- The assembly facility
- The establishment of Competence Centers

The first Special Investment Contract signed in the sphere of machine tool building in Russia with **DMG MORI**

ИНВЕСТИЦИОННЫЕ ПЛОЩАДКИ «GREENFIELD», «BROWNFIELD»



INVESTMENT SITES «GREENFIELD», «BROWNFIELD»



SPECIAL ECONOMIC ZONE "ULYANOVSK"





The **only sez of airport type** in Russia.

A unique transport and logistics center within the framework of the Eurasian Transport Corridor project.

Main activities of residents:

- Aviation equipment and aircraft components
- Medical equipment manufacture
- Electronics manufacture
- Logistics and wholesale
- Aircraft maintenance









325 на

residents

total area

INVESTMENT SITE «BROWNFIELD»

- Production, warehouse and office premises for rent
- Cargo gates



NEW INDUSTRIAL PARK «PLATFORM 2.0»

HEATED PREMISES

10 000 m²
9 m ceiling height
2 000kg/m² floor load

September 2018 CONSTRUCTION START

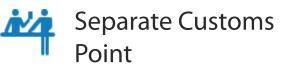
September 2019

COMPLETION TERM

286_{rub/m²} warehouse and production facility space

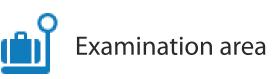


INFRASTRUCTURE





Checkpoints with control system





FREE CUSTOMS ZONE REGIME



3()

RESIDENTS

N: 000

BUSINESS DEVELOPMENT ALONGSIDE SUCCESSFULLY IMPLEMENTED PROJECTS

PUT INTO OPERATION: 2015 VOLUME OF INVESTMENTS: **4,5 BLN RUB** JOBS CREATED: **120**

DMG MORI

706 Ha

TOTAL AREA

BRIDGESTONE

emus.

PUT INTO OPERATION: 2016 VOLUME OF INVESTMENTS: **13,5 BLN RUB** JOBS CREATED: **600**

73P-178

ЭКСПЕРТРА РЕЙТИНГОВОЕ АГЕНТСТВО

RATING OF INVESTMENT ATTRACTIVENESS OF INDUSTRIAL PARKS AND SEZ

AA	4 POSITION	POSITIO
TOP	IN GENERAL	BY INDICAT(
RATING	RATING	"Location»

ICATOR ION»

73P-178

2000 Ha

THE TERRITORY OF THE INDUSTRIAL DEVELOPMENT

73K-1428

73P-178

INDUSTRIAL ZONE "ZAVOLZHYE"

RESIDENTS

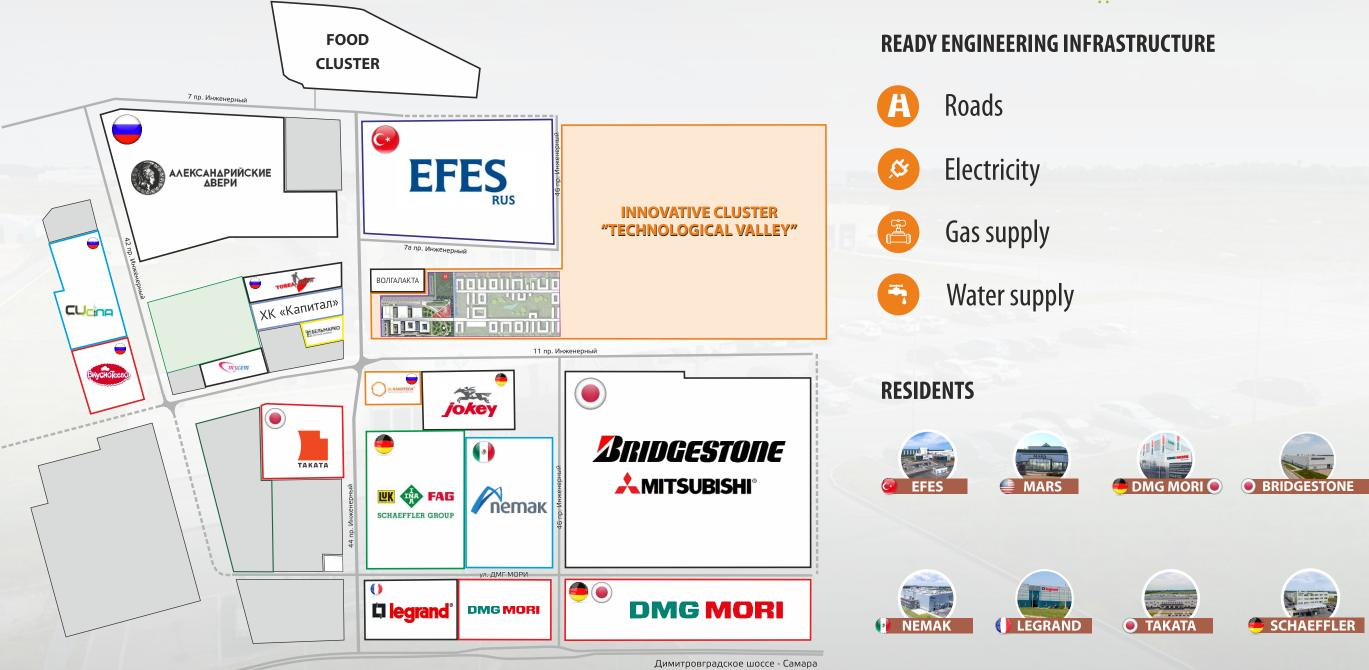
Мирный

Октябрьский

Полянка

INDUSTRIAL PARK "ZAVOLZHYE"

INDUSTRIAL PARK







TERRITORY OF ADVANCED SOCIAL AND ECONOMIC DEVELOPMENT

116 000 population

Resolution of the Government of the Russian Federation dated July 19, 2017 No. 848 "On the creation of the territory of advanced social and economic development" Dimitrovgrad "

- Federal hi-tech medical radiology center
- State scientific center –
 Research Institute of Atomic Reactors
- Industrial park "DIP-Master"

INVESTMENTS SITES «GREENFIELD» AND«BROWNFIELD»

INDUSTRIAL PARK «DIP-MASTER»







TERRITORY OF ADVANCED SOCIAL AND ECONOMIC DEVELOPMENT

March 2018 establishment of industrial park

- Developed engineering infrastructure
- Tax incentives for residents
- Ready industrial premises

40 residents

2 000 jobs created

2 500 mln rub investment volume

150000 m² office and industrial space

FIRST IN RUSSIA SPECIAL ECONOMIC ZONE BASED ON THE RIVER PORT



INTERNATIONAL WATER ROUT LOGISTICS DEVELOPMENT (RIVER-SEA TYPE) IN THE CENTER OF RUSSIA

Ready-made infrastructure



Public Road 0,1 km access to the federal highway



Railway line Roads leading to Kuibyshev railway 5 km railway station "Verkhnja Terassa"



Electricity network 2,5 mW



Gas pipeline

Water supply and sewerage



FAVORABLE LOCATION

New bridgework (President Bridge) across the river Volga in the water area of Ulyanovsk

FIRST IN RUSSIA SPECIAL ECONOMIC ZONE BASED ON THE RIVER PORT

IMPLEMENTED PROJECTS

Oversized goods logistics

Transportation and unloading of wind turbine blades for a brand new wind farm in Ulyanovsk were completed from China and Spain to river port destination in 2017-2018.

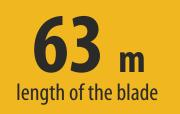
The blades were unloaded with two synchronized cranes.

Vestas.











CAPACITIES OF RIVER LOGISTICS "RIVER-SEA" TYPE AS EXEMPLIFIED IN VESTAS BLADES DELIVERY FROM THE PLANT IN SPAI



TAX INCENTIVES

Taxes and duties	SPECIALLY SIGNIFICANT INVESTMENT PROJECT STATUS	SPECIAL ECONOMIC ZONE "ULYANOVSK"	TERRITORY OF ADVANCED SOCIAL AND ECONOMIC DEVELOPMENT- «DIMITROVGRAD»
Income Tax (20%)	15,5% for 15 years	2% for 10 years 15,5 % from 11 to 45 years	0% for 5 years, 10% from 6 to 10 years
Property Tax (2,2%)	0% for 10 years 1,1% from 11 to 15 years	0% for 15 years	0% for 10 years
Transport Tax (Differentiated)	0% for 10 years	0% for 10 years	0% for 10 years
Land Tax (1,5%)	0% for 8 years	0% for 10 years	0% for 10 years Prolongation for more 5 years available
VAT (18%)	18%	Execution of works and provision of services are not subject to VAT - for 45 years	18%
Insurance premiums to PFR, OMIF, SIF (30%)	30%	30%	7,6% for 10 years Prolongation for 5 more years available
Custom Duties (Differentiated)	Differentiatied	The importation of goods, equipment, construction materials to the territory of SEZ is not subject to VAT, excise duties and customs duties	Differentiatied

30-40% THE CUMULATIVE EFFECT OF ECONOMY OF INVESTMENT EXPENSES







FIRST DEPUTY CEO IGOR RYABIKOV

- +7-8422-73-70-01
- i.ryabikov@ulregion.com
- www.ulregion.com